

SPF12V75-ST Standard Type Battery

Group: 24

LITHIUM IRON PHOSPHATE BATTERY

ELECTRICAL PERFORMANCE			
Nominal Voltage	12.8 V		
Nominal Capacity	75 Ah		
Capacity @ 15A	300 min		
Energy	960 Wh		
Resistance	≤18 mΩ @ 50% SOC		
Self Discharge	<3% / Month		
Cells	Cylindrical		

CHARGE PERFORMANCE			
Recommended Charge Current	15 A		
Maximum Charge Current	75 A		
Recommended Charge Voltage	14.6 V		
BMS Charge Cut-Off Voltage	<15.6 V (3.9V/Cell)		
Reconnect Voltage	>14.4 V (3.6V/Cell)		
Balancing Voltage	<14.4 V (3.6V/Cell)		
Maximum Batteries in Series	4		

DISCHARGE PERFORMANCE			
Maximum Continuous Discharge Current	75 A		
Peak Discharge Current	160 A (3 s)		
BMS Discharge Cut-Off Current	240 A ± 5 A (31 ms)		
Recommended Low Voltage Disconnect	11 V (2.75V/Cell)		
BMS Discharge Cut-Off Voltage	>8.0 V (2s) (2.0V/Cell)		
Reconnect Voltage	>10 V (2.5V/Cell)		
Short Circuit Protection	250 ~ 500 μs		

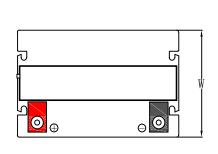


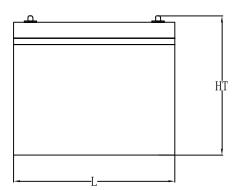
MECHANICAL PERFORMANCE			
Dimension (L x W x H)	260 x 168 x 218 mm 10.2 x 6.6 x 8.6"		
Approx. Weight	20.5 lbs (9.3 kg)		
Terminal Type	T11		
Terminal Torque	80 - 100 in-lbs (9 - 11 N-m)		
Case Material	ABS		
Enclosure Protection	IP65		

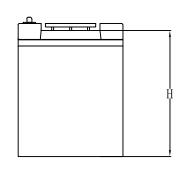
TEMPERATURE PERFORMANCE		
Discharge Temperature	-4 ~ 131 °F (-20 ~ 55 °C)	
Charge Temperature	32 ~ 113 °F (0 ~ 45 °C)	
Storage Temperature	23 ~ 95 °F (-5 ~ 35 °C)	
BMS High Temperature Cut-Off	149 °F (65 °C)	
Reconnect Temperature	131 °F (55 °C)	

COMPLIANCE	
Certifications	CE (battery) UN38.3 (battery) UL1642 & IEC62133 (cells)
Shipping Classification	UN 3480, CLASS 9

OUTLINE DIMENSION







L mm(")	W mm(")	H mm(")	HT mm(")
260 (10.2)	168 (6.6)	210 (8.3)	218 (8.6)

Performance may vary depending on application. All specifications are subject to change without prior notice to the user. This data is for evaluation purposes only. No guarantee is intended or implied by this data. For clarification and updated information, please contact us.



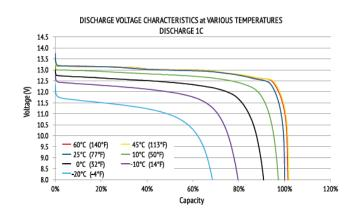


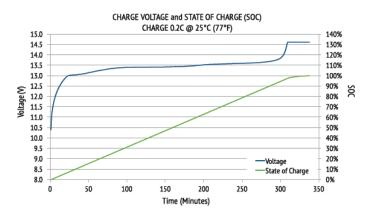


SPF12V75-ST Standard Type Battery

Group: 24

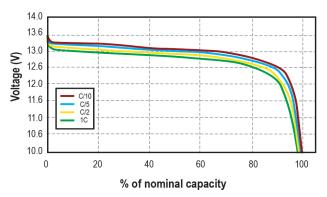
PERFORMANCE CHARACTERISTICS





CYCLE LIFE vs. DEPTH OF DISCHARGE (DOD) DISCHARGE 0.5C/CHARGE 0.5C @ 25°C (77°F) 100% 85% Remaining Capacity 80% 75% 70% 65% -50% DOD 80% DOD 55% -100% DOD 50% 3000 Cycles 1000 0 2000 4000 7000

Discharge characteristic at different rate at room temperature



FEATURES & BENEFITS



High cycle life

>2000 cycles @80% DoD for effectively lower total cost of ownership.



Longer service life

Low maintenance batteries with stable chemistry.



Built in circuit protection

Battery Management System (BMS) is incorporated against abuse.



Better storage

up to 6 months thanks to its extremely low self discharge (LSD) rate and no risk of sulphation.



Quickly recharge

Save time and increase productivity with less down time thanks to superior charge/discharge efficiency.



Extreme heat tolerance

Suitable for use in a wider range of applications where ambient temperature is unusually high: up to +60°C.



Lightweight

Lithium batteries provide more Wh/Kg while also being up to 1/3 the weight of its SLA equivalent.

APPLICATIONS

Lithium Iron Phosphate can be used in most applications that use Lead Acid, GEL or AGM type batteries. Suitable applications include:

- Caravan
- Marine
- Golf Car
- Buggies
- Solar Storage
- Remote Monitoring
- Switching applications and more

CAUTIONS

- Do NOT short circuit, reverse polarity, crush or disassemble.
- · Do NOT heat or incinerate.
- · Do NOT immerse in any liquid.
- Store at 30~50% SOC. Recharging every 3 months is recommended. The storage area should be clean, cool, dry and ventilated.

Performance may vary depending on application. All specifications are subject to change without prior notice to the user. This data is for evaluation purposes only. No guarantee is intended or implied by this data. For clarification and updated information, please contact us.

www.super-pack.com.cn



